## **SPECIFICATION**

Customer: Ryston

Applied To:

Product Name: MIC

Model Name: KPCM-60H50-56dB

Drawing No.: KF3.002.357.56

Signature of Approval

#### Signature of KEPO

Approved by	Checked by	Issued by	Date



Address: No.25 Baoyuan Road Dongqian Lake Industrial Area
Dongqian Lake, Ningbo315121, China
Tel: +86(574)88371186, 88370330 Fax: +86(574)88370329
http://www.chinaacoustic.com E-mail: Sales@kepo.com.cn

Specification		Page	2/6
		Revision No.	1.0
Model No. :	KPCM-60H50-56dB	Drawing No.	KF3.002.357.56

## **CONTENTS**

- 1. Scope
- 2. General
- 3. Electrical and Acoustic Characteristics.
- 4. Reliability Test
- 5. Measurement Block Diagram & Response curve
- 6. Dimensions

Specification		Page	3/6
		Revision No.	1.0
Model No. :	KPCM-60H50-56dB	Drawing No.	1.0 KF3.002.357.56

### 1. Scope

This specification is applied to the MIC which is used all of the electrical acoustic product.

-- applications: mobile phone, PDA, notebook computer, etc. ..

#### 2. General

2.1 Out-Diameter : Ø9.7mm

: 6.7mm

2.2 Height

2.3 Weight : 0.1 gr.

2.4 Operating Temperature range:

-10~+55 ℃ without loss of function

2.5 Store Temperature range:

-20~+60 ℃ without loss of function

#### 3. Electrical Characteristics.

Test condition: 15 ~ 35 ℃, 25% ~ 85% RH, 860~1060 mbar

NO.	Items	Specifications
1	Rated Voltage	4.5V
2	Operating Voltage	1.5V~10V
3	Sensitivity	-56± 2dB at 1KHz(0dB=1V/ μ bar)
4	Current Consumption	0.5mA Max
5	Frequency	100~16,000Hz
6	S/N Ratio	≥60dB
7	Sensitivity Reduction	within-3dB at 1.5V
8	Directivity	Omnidirectional
9	Testing Condition	1000Hz, Vs=2.0V, RL=2.2K Ω
10	Shell Material/Color	AL/Silver
Note:		

Specification		Page	4/6
	·	Revision No. 1.0	
Model No. :	KPCM-60H50-56dB	Drawing No.	KF3.002.357.56

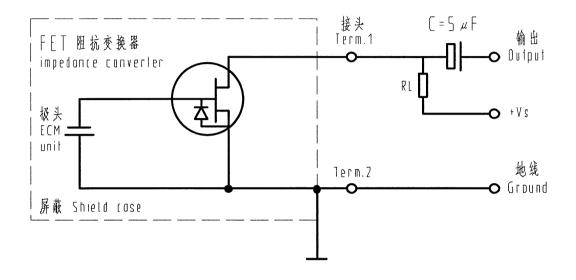
## 4. Reliability Test

After test(1~7item), the MIC sensitivity to be within +/-3dB from initial sensitivity.

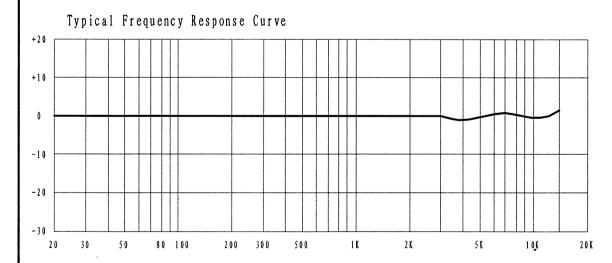
	Item	Specification
1	High Temperature Test	After being placed in a chamber with +70±3 ℃ for 48hours and then being placed in natural condition for 1 hour
2	Low Temperature Test	After being placed in a chamber with $-20\pm3~\%$ for 48 hours and then being placed in natural condition for 1 hour
3	Humidity Test	To be no interference in operation after storage test at temperature 60+/-2°C and relative humidity (93 $\pm$ 3%) for 48 hours, the sensitivity to be within +/-3dB from initial sensitivity, the test is performed at temperature 20 °C after operation for 6 hours.
4	Thermal Shock Test	After being placed in a chamber at +55 °C for 1 hour, then receiver shall be placed in a chamber at -10 °C for 1 hour(1 cycle is the below diagram).  After 5above cycles, receiver shall be measured after being placed in natural condition for 1 hour.
5	Vibration Test	To be no interference in operation after vibration of full amplitude 2mm for 30minutes at five axis
6	Drop Test	To be no interference in operation after dropped to concrete floor each time from 1 meter height of five directions in state of packing
7	Collision Test	After collided with the acceleration 100+/-10m/s, at the vertical & horizontal directions for 1000+/-10 times, at the state of packing. Change of sensitivity within +/-3dB from initial.
8		

Specification		Page	5/6
		Revision No.	1.0
Model No. :	KPCM-60H50-56dB	Drawing No.	KF3.002.357.56

# 5. **Measurement Circuit** (Test Condition VS=2.0V RI=2.2K $\Omega$ Ta=20 $^{\circ}$ R.H=65%)

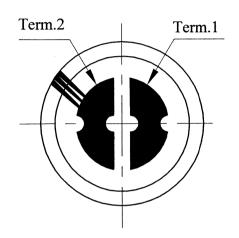


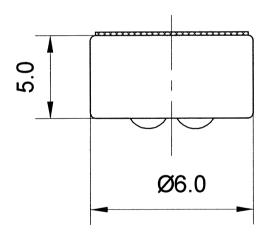
## Frequency Response



Specification		Page	6/6
		Revision No.	1.0
Model No. :	KPCM-60H50-56dB	Drawing No. KF3.002.	KF3.002.357.56

## 7. Dimensions





FIRST ANGLE PROJECTION

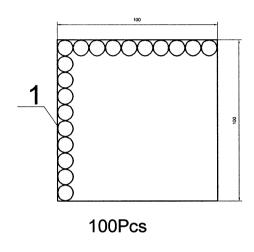


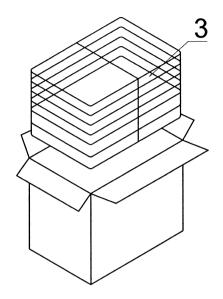
UNIT : Tolerance :

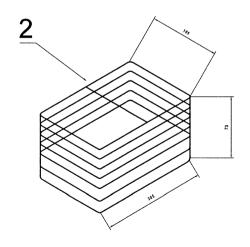
mm ± 0.2

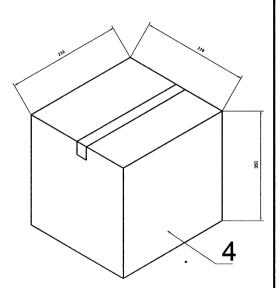
Specification		Page	7/7
Model No. :	· · · · · · · · · · · · · · · · · · ·	Revision No.	1.0
	KPCM-60H50-56dB	Drawing No.	KF3.002.357.56

## 8. Packing









QTY: 8000Pcs 230X230X350