

NANYA ROAD, MUGANG ZHAOQING CITY GUANGDONG CHINA.

TEL:86-758-2875541,2870651,2877464,2876185,2877017

FAX:86-758-2878014

Http://www.ledtech.com.tw

SPECIFICATION

PART NO.: LT0362-24-D61

3.0mm ROUND BI-COLOR LAMP(3LEADS)

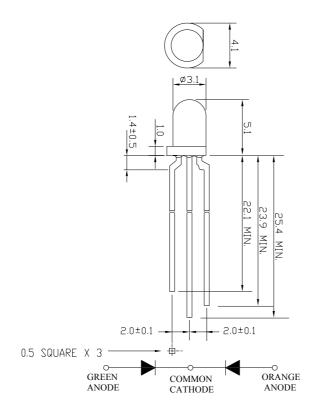


Approved by	Checked by	Prepared by	
Tung	Yang	Min Bao	



Description

This green and orange bi-color lamp is made with GaP/GaP green chip, GaAsP/GaP orange chip and white diffused epoxy resin.



Notes:

- 1. All dimensions are in mm.
- 2. Tolerance is \pm 0.25mm unless otherwise noted.

Description

	LED (
Part No.	Material	Emitting Color	Lens Color
LT0362-24-D61	GaP/GaP	Green	White diffused
L10302-24-D01	GaAsP/GaP	Orange	winte diffused

VER.: 01 Date: 2007/02/02 Page: 1/6

Absolute Maximum Ratings at Ta=25

Parameter	Symbol	Rating	Unit
Power Dissipation	PD	78	mW
Reverse Voltage	VR	5	V
D.C. Forward Current	If	30	mA
Reverse (Leakage) Current	Ir	100	μA
Peak Current(1/10Duty Cycle,0.1ms Pulse Width.)	If(Peak)	100	mA
Operating Temperature Range	Topr	-25 to +85	
Storage Temperature Range	Tstg	-40 to +100	
Soldering Temperature(1.6mm from body)	Tsol	Dip Soldering : 260°C for Hand Soldering : 350°C for	

Electrical and Optical Characteristics:

Green

Parameter	Symbol	Condition	Min.	Тур.	Max.	Unit
Luminous Intensity	Iv	If=20mA	9.0	20.0		mcd
Forward Voltage	Vf	If=20mA		2.1	2.6	V
Peak Wavelength	λр	If=20mA		567		nm
Dominant Wavelength	λd	If=20mA		572		nm
Reverse (Leakage) Current	Ir	Vr=5V			100	μΑ
Viewing Angle	2 1/2	If=20mA		70		deg
Spectrum Line Halfwidth	Δλ	If=20mA		30		nm

Notes:1. The datas tested by IS tester.

VER.: 01 Date: 2007/02/02 Page: 2/6

^{2.} Customer's special requirements are also welcome.

3.0mm ROUND BI-COLOR LAMP(3LEADS)

Absolute Maximum Ratings at Ta=25

Parameter	Symbol	Rating	Unit
Power Dissipation	PD	78	mW
Reverse Voltage	VR	5	V
D.C. Forward Current	If	30	mA
Reverse (Leakage) Current	Ir	100	μA
Peak Current(1/10Duty Cycle,0.1ms Pulse Width.)	If(Peak)	100	mA
Operating Temperature Range	Topr	-25 to +85	
Storage Temperature Range	Tstg	-40 to +100	
Soldering Temperature(1.6mm from body)	Tsol	Dip Soldering : 260°C fo Hand Soldering : 350°C fo	

Electrical and Optical Characteristics:

Orange

Parameter	Symbol	Condition	Min.	Тур.	Max.	Unit
Luminous Intensity	Iv	If=20mA	9.0	20.0		mcd
Forward Voltage	Vf	If=20mA		2.1	2.6	V
Peak Wavelength	λр	If=20mA		635		nm
Dominant Wavelength	λd	If=20mA		626		nm
Reverse (Leakage) Current	Ir	Vr=5V			100	μΑ
Viewing Angle	2 1/2	If=20mA		70		deg
Spectrum Line Halfwidth	Δλ	If=20mA		35		nm

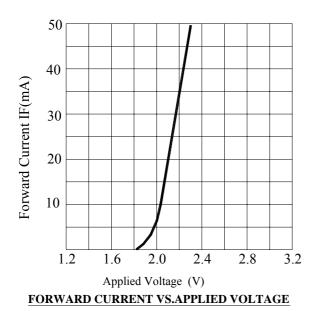
Notes:1. The datas tested by IS tester.

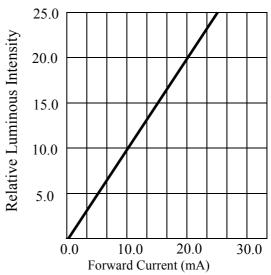
2. Customer's special requirements are also welcome.

VER.: 01 Date: 2007/02/02 Page: 3/6

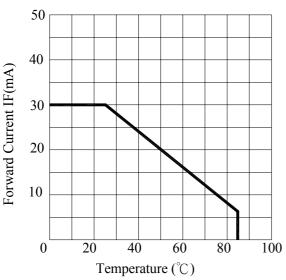


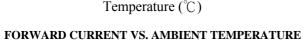
Typical Electrical / Optical Characteristics Curves:

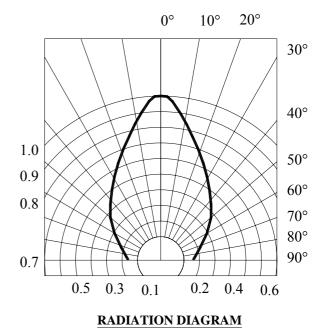




FORWARD CURRENT VS. LUMINOUS INTENSITY







VER.: 01 Date: 2007/02/02 Page: 4/6



3.0mm ROUND BI-COLOR LAMP(3LEADS)

Precautions:

TAKE NOTE OF THE FOLLOWING IN USE OF LED

1. Temperature in use

Since the light generated inside the LED needs to be emitted to outside efficiently, a resin with high light transparency is used; therefore, additives to improve the heat resistance or moisture resistance (silica gel, etc) which are used for semiconductor products such as transistors cannot be added to the resin.

Consequently, the heat resistant ability of the resin used for LED is usually low; therefore, please be careful on the following during use.

Avoid applying external force, stress, and excessive vibration to the resins and terminals at high temperature. The glass transition temperature of epoxy resin used for the LED is approximately 120-130 .

At a temperature exceeding this limit, the coefficient of liner expansion of the resin doubles or more compared to that at normal temperature and the resin is softened.

If external force or stress is applied at that time, it may cause a wire rupture.

2. Soldering

Please be careful on the following at soldering.

After soldering, avoided applying external force, stress, and excessive vibration until the products go to cooling process (normal temperature), <Same for products with terminal leads>

(1) Soldering measurements:

Distance between melted solder side to bottom of resin shall be 1.6mm or longer.

(2) Dip soldering:

Pre-heat: 90 max. (Backside of PCB), Within 60 seconds.

Solder bath: 260±5 (Solder temperature), Within 5 seconds.

(3) Hand soldering: 350 max. (Temperature of soldering iron tip), Within 3 seconds.

3. Insertion

Pitch of the LED leads and pitch of mounting holes need to be same.

4. Others

Since the heat resistant ability of the LED resin is low, SMD components are used on the same PCB, please mount the LED after adhesive baking process for SMD components. In case adhesive baking is done after LED lamp insertion due to a production process reason, make sure not to apply external force, stress, and excessive vibration to the LED and follow the conditions below.

Baking temperature: 120 max. Baking time: Within 60 seconds.

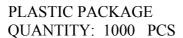
If soldering is done sequentially after the adhesive baking, please perform the soldering after cooling down the LED to normal temperature.

VER.: 01 Date: 2007/02/02 Page: 5/6



3.0mm ROUND BI-COLOR LAMP(3LEADS)

ENCASED TYPE



LEDTECH ELECTRONICS CORP.

PART NO :LTXXXX-XX

Q'TY : PCS

LOT NO :XXXXXXXXX

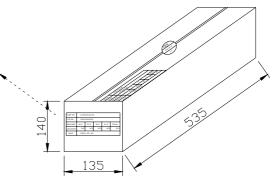
DATE : BIN CODE:

INNER BOX

QUANTITY: 20 PACKETS

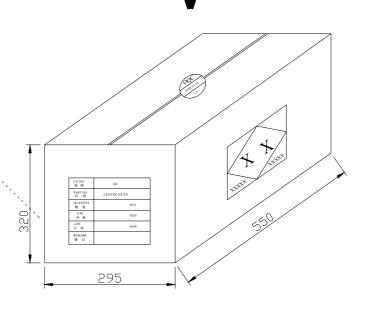
TOTAL: 20,000 PCS

PART NO.	LXXX	XX-XX-X	XX		
LOT NO.	XXXX	XXXXXX	K		
BIN CODE	Xx X	Xx X	Xx X	Xx X	TOTAL
QUANTITY	PCS	PCS	PCS	PCS	PCS
DATE	XXXX	, XX , X	X		



OUTER CARTON QUANTITY: 4 BOX TOTAL: 80,000 PCS

C/T NO. 箱 號	XX
PART NO. 料 號	LXXXXX-XX-XX
QUANTITY 數 量	PCS
N.W. 净 重	KGS
G.W. 毛 重	KGS
REMARK 備 註	



VER.: 01 Date: 2007/02/02 Page: 6/6